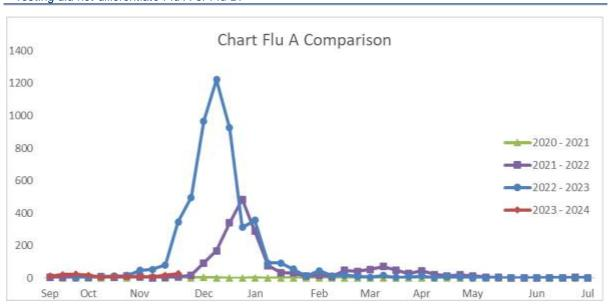


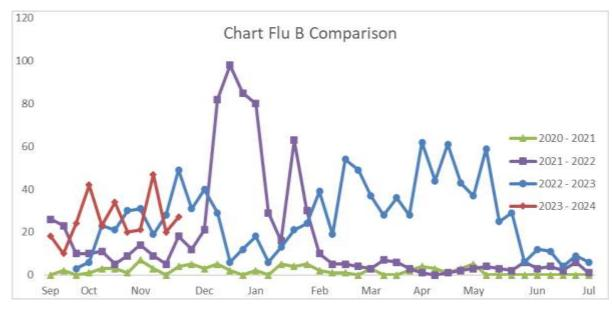
Amarillo Public Health Weekly Flu Report

\	Week Ending	10/16	10/23	10/30	11/6	11/13	11/20
1	MMWR Week	41	42	43	44	45	46
	Flu A	9	8	9	8	17	28
	Flu B	34	20	21	47	20	27
	ILI*	1032	970	1043	858	920	1273
Ur	ndifferentiated**	14	2	0	0	1	0
	RSV	8	6	12	15	21	39
	Weekly Total (Flu+RSV)	1097	1006	1085	928	979	1367

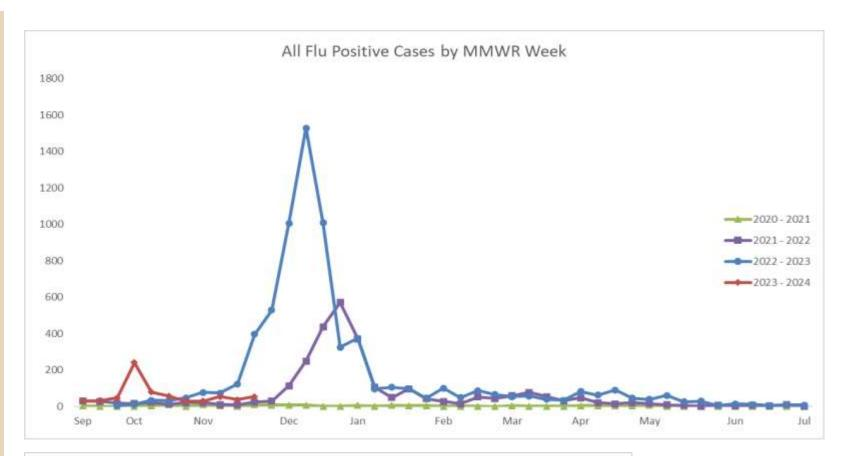
^{*}Influenza Like Illness (ILI) is defined as a patient with fever ≥ 100° F, cough and/or sore throat who is either not tested for flu or is negative on result.

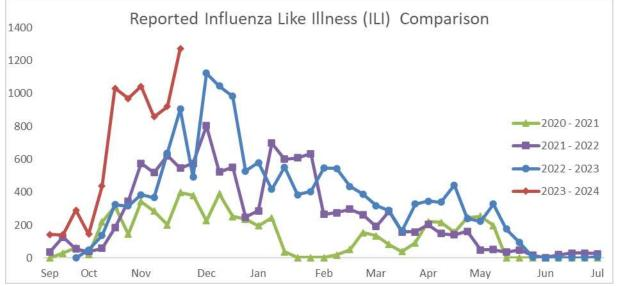
^{**}Testing did not differentiate Flu A or Flu B.





Graphs and Tables Include Flu Numbers Reported to Amarillo Public Health.







Graphs and Tables Include Flu Numbers Reported to Amarillo Public Health.